



ASSESSMENT REPORT 2020

ENPAP - Ente Naz. Prev. e Ass. Psicologi



INTRODUCTION

The Assessment report is designed to provide feedback to signatories to support ongoing learning and development.

A brief description of the each section of this report and how it should be interpreted is provided below. The high-level assessment methodology can be found here and a companion document explaining the assessment of each indicator can be found here

ORGANISATIONAL OVERVIEW

This section provides an overview of the main characteristics of your organisation. This determined which modules and indicators you reported on and determines your peer groups.

SUMMARY SCORECARD

This section provides an overview of your aggregate score for each module and the median score. These bands range from 'A+' (top band) to 'E' (lowest band).

ASSESSMENT BY MODULE

For each module you reported on, you will see a section that shows your:

- Year-on-year performance
- Indicator scorecard
- · Section scores

· Comparison to peer groups

YEAR ON YEAR PERFORMANCE

These charts show the trend in your module band over the last three years, and also shows the trend across the average of all reporting signatories.

INDICATOR SCORECARD

Your indicator scorecard summarises the scores you achieved for each assessed indicator within each module.

These will range from zero stars to three stars. It also provides basic information about the performance of your organisation compared with other signatories that responded to that indicator. The number of stars determines your overall module score. Please refer to the assessment methodology summary for additional information about how these scores are calculated

PEER COMPARISON

Your total aggregated performance band for each module will be compared against your peer groups in a series of distribution charts.

Assessment Reports and private Transparency Reports are confidential and only accessible to the reporting signatory on the Data Portal.

However, the Data Portal does facilitate signatories to share these reports bilaterally with other signatories.

To request access, use the "Find A Report" tab to search, and click "Request access". To check pending requests on your own reports, go to "Settings and Requests" tab. Your nominated Data Portal Contact can approve or decline requests.

PUBLICATION GUIDELINES

PUBLISHING IN THE DATA PORTAL

It is permitted to publish your Assessment Report outside of the Data Portal, however you must take every care not to represent scores out of context, and include access to or references to: the PRI assessment methodology; your full Assessment Report (if only a section is published); and your

Assessment Reports are the intellectual property of PRI. Under no circumstances, can this report or any of its contents be sold to third parties. In addition, you are not allowed to share this report with third parties unless you have been given consent by the signatory in question.

PRI DISCLAIMER

This document is based on information reported directly by signatories. Moreover, the underlying information has not been audited by the PRI or any other party acting on its behalf. While every effort has been made to produce a fair representation of performance, no representations or warranties are made as to the accuracy of the information presented, and no responsibility or liability can be accepted for damage caused by use of or reliance on the information contained within this report.

Organisational Overview

This section provides an overview of your organisation. These characteristics are used to define your peer groups.

	, , , , , , , , , , , , , , , , , , ,			
MAIN CHARACTERISTICS				
Name	ENPAP - Ente Naz. Prev. e Ass. Psicologi			
Signatory Category	Asset Owner			
Signatory Type	Non-corporate pension or superannuation or retirement or provident fund or plan			
Size	US\$ 1 - 4.99 billion AUM			
Signed PRI Initiative	2019			
Region	Europe			
Country	Italy			
Disclosure of Voluntary Indicators	100% from 24 Voluntary indicators			

YOUR ORGANISATION'S ASSETS UNDER MANAGEMENT (AUM)†					
Asset Class Internally Managed Externally Managed					
Listed equity	0	10-50%			
Fixed income	10-50%	10-50%			
Private equity	0	0			
Property	0	10-50%			
Infrastructure	0	<10%			
Commodities	0	0			
Hedge funds	0	0			
Fund of hedge funds	0	<10%			
Forestry	0	0			
Farmland	0	0			
Inclusive finance	0	<10%			
Cash	<10%	<10%			
Money market instruments	0	0			
Other 1	0	<10%			
Other 2	0	0			

 $[\]dagger$ Asset classes were aggregated to four ranges: 0%; <10%; 10-50% and >50%

Summary Scorecard

AUM	Module Name	Your Score		Your Score	Med Scor		
	01.Strategy & Governance	А					
Indirect - Ma	nager Sel., App. & Mon						
10-50%	02. Listed Equity	А				A	
<10%	03. Fixed Income - SSA	А				В	
<10%	04. Fixed Income - Corporate Financial	А				A	
10-50%	05. Fixed Income - Corporate Non-Financial	А				A	
10-50%	08. Property	В				I _A	
<10%	09. Infrastructure	В				I _A	
Direct & Active Ownership Modules							
0	11. Listed Equity - Active Ownership	Е				В	
10-50%	12. Fixed Income - SSA	С				В	

Strategy And Governance

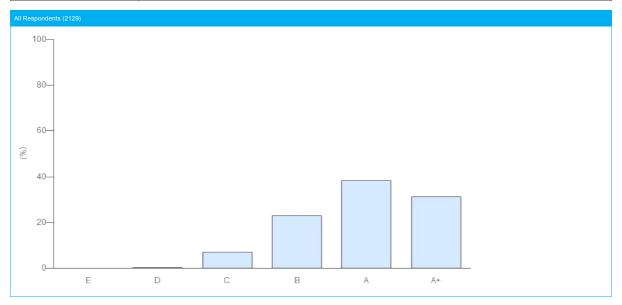
Indicator Scorecard

Module	Strategy and Governance
Total Score	26 ★ (out of a maximum 30 ★ from 10 indicators). Your score includes 3 additionally assessed indicators and the additional part of your score was calculated from SG 08.a, SG 11, SG 14.
Band	A

SECTION	INDICATOR			MEDIAN	YOUR	CHANGE AGAINST
SECTION	NUMBER	TYPE	TOPIC	PEER SCORE (# PEERS)	SCORE	LAST YEAR
	SG 01	CORE	RI Policy and coverage	★★★ (2127)	***	_
RI Policy	SG 02	CORE	Publicly available RI policy or guidance documents	★★☆ (2127)	***	_
	SG 03	CORE	Conflicts of interest	★★★ (2127)	***	_
Objective & Strategies	SG 05	CORE	RI goals and objectives	★★★ (2127)	***	_
	SG 07	CORE	RI roles and responsibilities	★★★ (2127)	***	_
Governance & Human Resources	SG 08a	ADDITIONAL	RI in performance management & rewards	★★★ (2127)	***	_
	SG 08b	ADDITIONAL	RI in personal development / training	★★★ (2127)	***	_
	SG 09	CORE	Collaborative organisations / initiatives	★★☆ (2127)	***	_
Promoting RI	SG 10	CORE	Promoting RI independently	*** (2127)	***	_
	SG 11	ADDITIONAL	Dialogue with public policy makers or standard setters	★★★ (2127)	***	_
ESG Issues In Asset Allocation	SG 14	ADDITIONAL	Investment risks and opportunity	★★★ (2127)	***	_
Assurance of Responses	CM 01	ADDITIONAL	Assurance, verification, or review	★★☆ (2127)	***	_

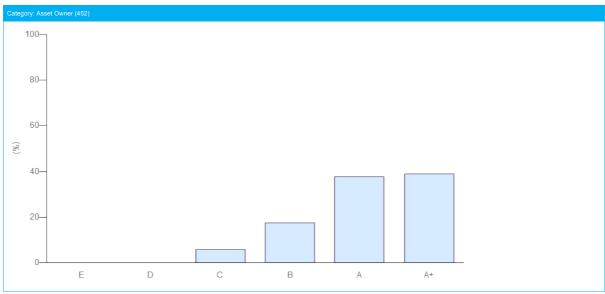
Your Strategy and Governance module score has been compared to relevant peer groups in a series of distribution charts below.

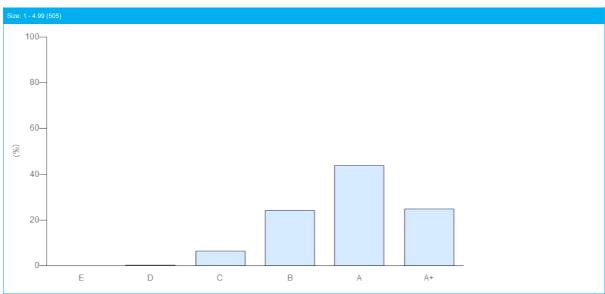
Module	STRATEGY AND GOVERNANCE
Band	A



Your Strategy and Governance module score has been compared to relevant peer groups in a series of distribution charts below.

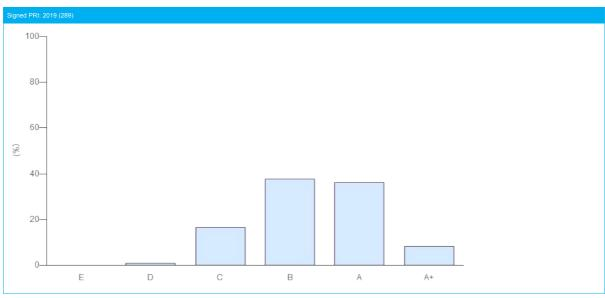
Module	STRATEGY AND GOVERNANCE
Band	A

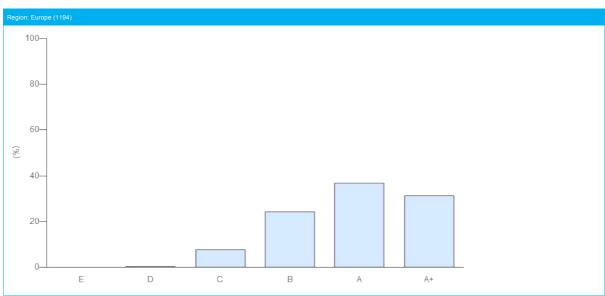




Your Strategy and Governance module score has been compared to relevant peer groups in a series of distribution charts below.

Module	STRATEGY AND GOVERNANCE
Band	A





Your Company Year-On-Year Performance

Average Year-On-Year Trends



Indirect - Listed Equity

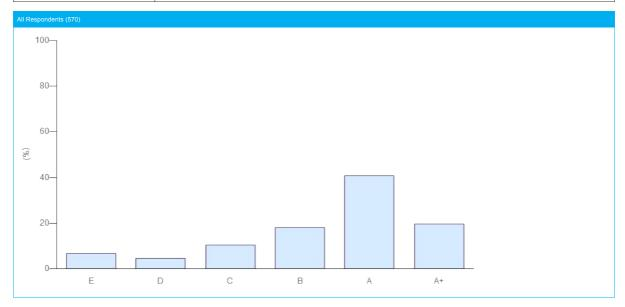
Indicator Scorecard

Module	Indirect - Listed Equity
Total Score	36 ★ (out of a maximum 42 ★ from 14 indicators). Your score includes 4 additionally assessed indicators and the additional part of your score was calculated from SAM 02.2b, SAM 02.4, SAM 05.2, SAM 09.1.
Band	A

o Foriou			INDICATOR	MEDIAN	YOUR	CHANGE AGAINST LAST
SECTION	NUMBER	TYPE	TOPIC	PEER SCORE (# PEERS)	SCORE	YEAR
Overview	SG 12.3	CORE	Selection, appointment and review of investment consultants	*** (187)	***	_
Overview	SG 12.5	CORE	Monitoring fiduciary managers	★★★ (142)	N/A	_
	SAM 02.1	CORE	Selection - RI in documentation	★★★ (572)	***	_
	SAM 02.2a	CORE	Selection - Strategy	★★★ (572)	***	_
	SAM 02.2b	ADDITIONAL	Selection - ESG people/oversight	★★★ (572)	***	_
	SAM 02.2c	CORE	Selection - Portfolio construction/valuation	★★★ (572)	***	_
Selection	SAM 02.3	CORE	Selection processes - General	★★★ (572)	***	_
Selection	SAM 02.4	ADDITIONAL	Selection processes - RI considerations	★★★ (572)	***	_
	SAM 03.1a	ADDITIONAL	Selection -Engagement	★★★ (375)	***	_
	SAM 03.1b	ADDITIONAL	Selection - (Proxy) voting	★★☆ (352)	***	_
	SAM 03.2	ADDITIONAL	Selection - Engagement effectiveness	★★☆ (375)	***	_
	SAM 03.3	ADDITIONAL	Selection - (Proxy) voting effectiveness	★☆☆ (352)	***	_
	SAM 04.1	CORE	Appointment - General	★★★ (527)	***	_
Appointment	SAM 04.2	CORE	Appointment - Objectives & Controls	★★★ (527)	***	_
	SAM 04.3	ADDITIONAL	Appointment - Incentives & Controls	★★★ (527)	***	_
	SAM 05.1	CORE	Monitoring - General	★★★ (572)	***	_
	SAM 05.2	ADDITIONAL	Monitoring - Measuring progress	★☆☆ (572)	***	_
Monitoring	SAM 06.1a	ADDITIONAL	Monitoring - Engagements	★★★ (375)	***	_
	SAM 06.1b	ADDITIONAL	Monitoring - (proxy) Voting	★★☆ (352)	***	_
	SAM 07	CORE	Percentages of (proxy) votes cast	*** (352)	***	_
Outputs and Outcomes	SAM 09.1	ADDITIONAL	Examples of ESG factors	★★★ (572)	***	_
Communication	SG 19	CORE	Disclosure of RI considerations	★☆☆ (572)	***	_

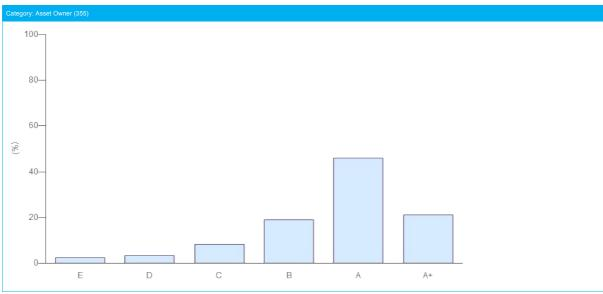
Your Indirect - Listed Equity module score has been compared to relevant peer groups in a series of distribution charts below.

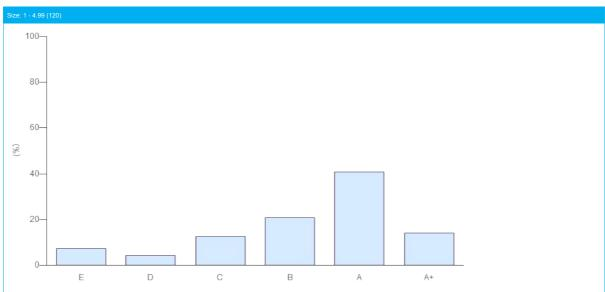
Module	INDIRECT - LISTED EQUITY
Band	A



Your Indirect - Listed Equity module score has been compared to relevant peer groups in a series of distribution charts below.

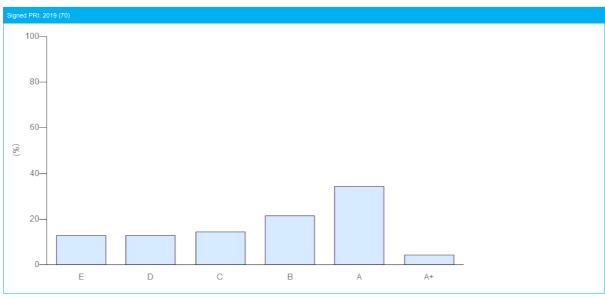
Module	INDIRECT - LISTED EQUITY
Band	A

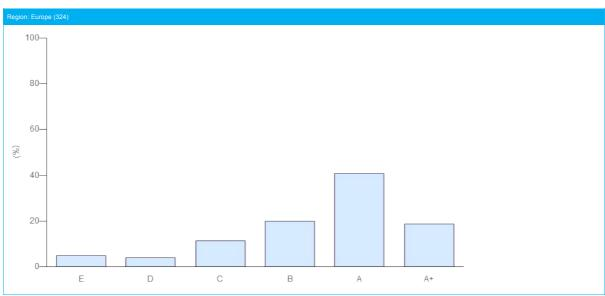




Your Indirect - Listed Equity module score has been compared to relevant peer groups in a series of distribution charts below.

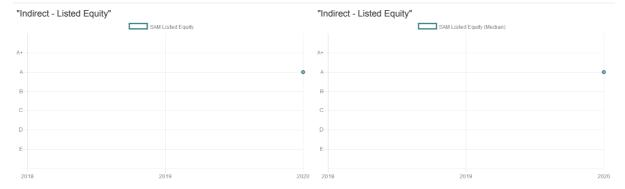
Module	INDIRECT - LISTED EQUITY
Band	A





Your Company Year-On-Year Performance

Average Year-On-Year Trends



Indirect - Fixed Income SSA

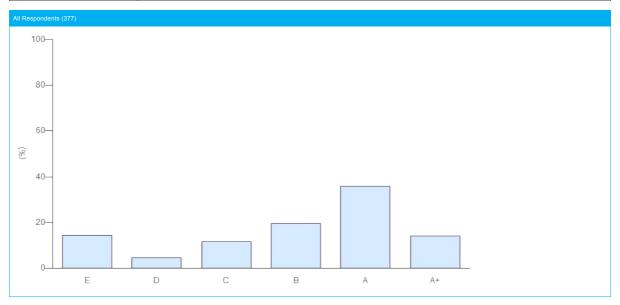
Indicator Scorecard

Module	Indirect - Fixed Income SSA
	36 ★ (out of a maximum 39 ★ from 13 indicators). Your score includes 4 additionally assessed indicators and the additional part of your score was calculated from SAM 02.2b, SAM 02.4, SAM 05.2, SAM 09.1.
Band	A

SECTION	INDICATOR			MEDIAN	YOUR	CHANGE AGAINST LAST
SECTION	NUMBER	TYPE	TOPIC	PEER SCORE (# PEERS)	SCORE	YEAR
Overview	SG 12.3	CORE	Selection, appointment and review of investment consultants	*** (120)	***	-
Overview	SG 12.5	CORE	Monitoring fiduciary managers	*** (101)	N/A	_
	SAM 02.1	CORE	Selection - RI in documentation	*** (379)	***	_
	SAM 02.2a	CORE	Selection - Strategy	*** (379)	***	_
Selection	SAM 02.2b	ADDITIONAL	Selection - ESG people/oversight	*** (379)	***	_
Gelection	SAM 02.2c	CORE	Selection - Portfolio construction/valuation	★★☆ (379)	***	_
	SAM 02.3	CORE	Selection processes - General	*** (379)	***	_
	SAM 02.4	ADDITIONAL	Selection processes - RI considerations	*** (379)	***	_
	SAM 04.1	CORE	Appointment - General	*** (344)	***	_
Appointment	SAM 04.2	CORE	Appointment - Objectives & Controls	*** (344)	***	_
	SAM 04.3	ADDITIONAL	Appointment - Incentives & Controls	*** (344)	***	-
Monitoring	SAM 05.1	CORE	Monitoring - General	★★☆ (379)	***	_
Monitoring	SAM 05.2	ADDITIONAL	Monitoring - Measuring progress	★☆☆ (379)	***	_
Outputs and Outcomes	SAM 09.1	ADDITIONAL	Examples of ESG factors	☆☆☆ (379)	***	_
Communication	SG 19	CORE	Disclosure of RI considerations	★☆☆ (379)	***	_

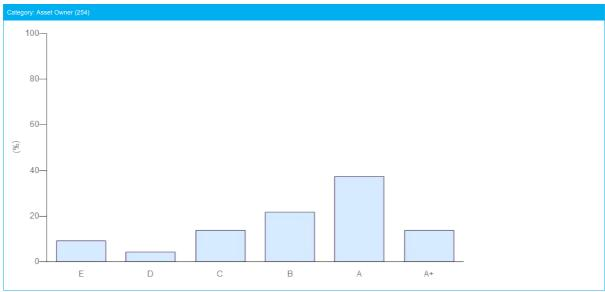
Your Indirect - Fixed Income SSA module score has been compared to relevant peer groups in a series of distribution charts below.

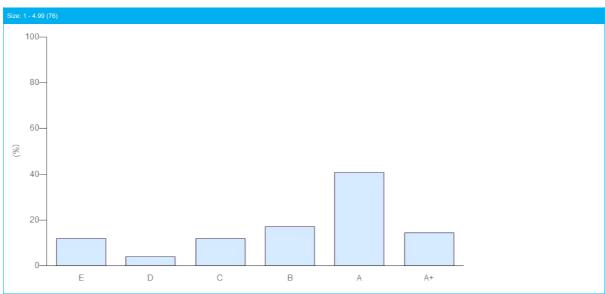
Module	INDIRECT - FIXED INCOME SSA
Band	A



Your Indirect - Fixed Income SSA module score has been compared to relevant peer groups in a series of distribution charts below.

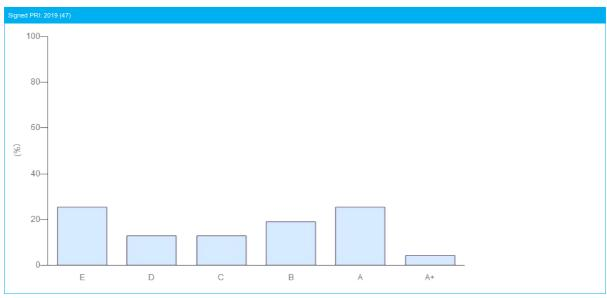
Module	INDIRECT - FIXED INCOME SSA
Band	A

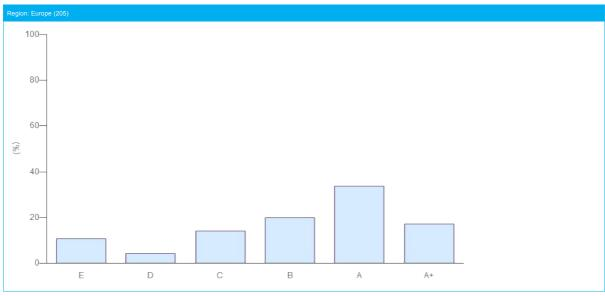




Your Indirect - Fixed Income SSA module score has been compared to relevant peer groups in a series of distribution charts below.

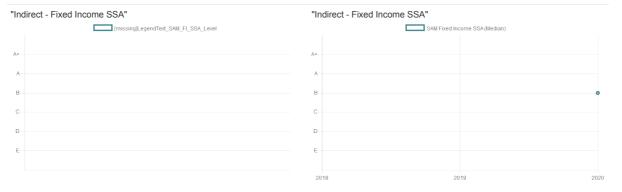
Module	INDIRECT - FIXED INCOME SSA
Band	A





Your Company Year-On-Year Performance

Average Year-On-Year Trends



Indirect - Fixed Income Corporate (Financial)

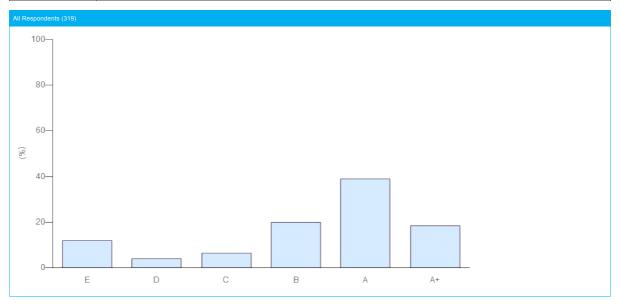
Indicator Scorecard

Module	Indirect - Fixed Income Corporate (Financial)
Total Score	36 ★ (out of a maximum 39 ★ from 13 indicators). Your score includes 4 additionally assessed indicators and the additional part of your score was calculated from SAM 02.2b, SAM 02.4, SAM 05.2, SAM 09.1.
Band	A

OFOTION	INDICATOR			MEDIAN	YOUR	CHANGE AGAINST LAST
SECTION	NUMBER	TYPE	TOPIC	PEER SCORE (# PEERS)	SCORE	YEAR
Overview	SG 12.3	CORE	Selection, appointment and review of investment consultants	**	***	_
Overview	SG 12.5	CORE	Monitoring fiduciary managers	*** (79)	N/A	-
	SAM 02.1	CORE	Selection - RI in documentation	★★★ (320)	***	_
	SAM 02.2a	CORE	Selection - Strategy	★★★ (320)	***	_
	SAM 02.2b	ADDITIONAL	Selection - ESG people/oversight	★★★ (320)	***	_
Selection	SAM 02.2c	CORE	Selection - Portfolio construction/valuation	★★★ (320)	***	_
Selection	SAM 02.3	CORE	Selection processes - General	★★★ (320)	***	_
	SAM 02.4	ADDITIONAL	Selection processes - RI considerations	★★★ (320)	***	-
	SAM 03.1a	ADDITIONAL	Selection -Engagement	★★☆ (230)	***	_
	SAM 03.2	ADDITIONAL	Selection - Engagement effectiveness	★★☆ (230)	***	_
	SAM 04.1	CORE	Appointment - General	★★★ (286)	***	_
Appointment	SAM 04.2	CORE	Appointment - Objectives & Controls	★★★ (286)	***	_
	SAM 04.3	ADDITIONAL	Appointment - Incentives & Controls	★★★ (286)	***	_
	SAM 05.1	CORE	Monitoring - General	★★★ (320)	***	_
Monitoring	SAM 05.2	ADDITIONAL	Monitoring - Measuring progress	★☆☆ (320)	***	-
	SAM 06.1	ADDITIONAL	Monitoring engagements	★☆☆ (230)	***	_
Outputs and Outcomes	SAM 09.1	ADDITIONAL	Examples of ESG factors	☆☆☆ (320)	***	_
Communication	SG 19	CORE	Disclosure of RI considerations	★☆☆ (320)	***	_

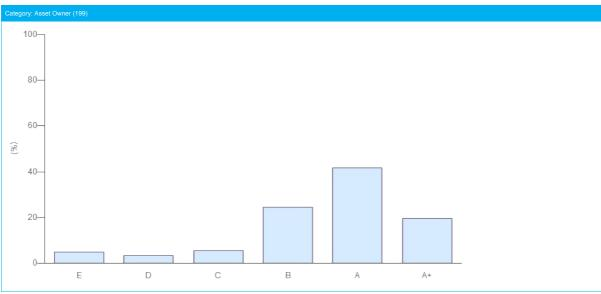
Your Indirect - Fixed Income Corporate Financial module score has been compared to relevant peer groups in a series of distribution charts below.

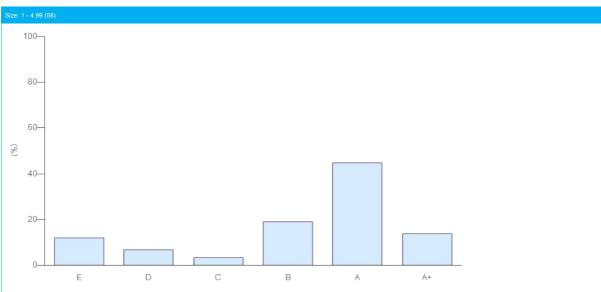
Module	INDIRECT - FIXED INCOME CORPORATE FINANCIAL
Band	A



Your Indirect - Fixed Income Corporate Financial module score has been compared to relevant peer groups in a series of distribution charts below.

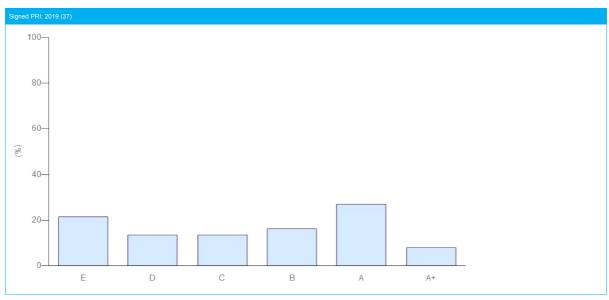
Module	INDIRECT - FIXED INCOME CORPORATE FINANCIAL
Band	A

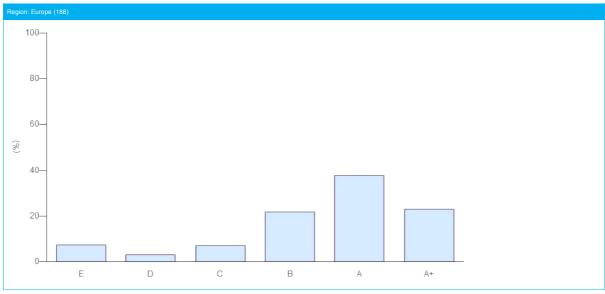




Your Indirect - Fixed Income Corporate Financial module score has been compared to relevant peer groups in a series of distribution charts below.

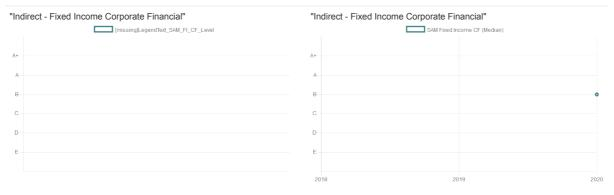
Module	INDIRECT - FIXED INCOME CORPORATE FINANCIAL
Band	A





Your Company Year-On-Year Performance

Average Year-On-Year Trends



Indirect - Fixed Income Corporate (Non-Financial)

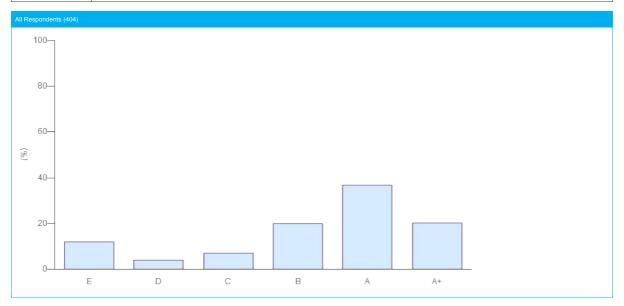
Indicator Scorecard

Module	Indirect - Fixed Income Corporate (Non-Financial)
Total Score	36 ★ (out of a maximum 39 ★ from 13 indicators). Your score includes 4 additionally assessed indicators and the additional part of your score was calculated from SAM 02.2b, SAM 02.4, SAM 05.2, SAM 09.1.
Band	A

o Foriou	INDICATOR			MEDIAN	YOUR	CHANGE AGAINST LAST
SECTION	NUMBER	TYPE	TOPIC	PEER SCORE (# PEERS)	SCORE	YEAR
Overview	SG 12.3	CORE	Selection, appointment and review of investment consultants	★★★ (102)	***	_
Overview	SG 12.5	CORE	Monitoring fiduciary managers	*** (101)	N/A	_
	SAM 02.1	CORE	Selection - RI in documentation	★★★ (406)	***	_
	SAM 02.2a	CORE	Selection - Strategy	★★★ (406)	***	_
	SAM 02.2b	ADDITIONAL	Selection - ESG people/oversight	★★★ (406)	***	_
Selection	SAM 02.2c	CORE	Selection - Portfolio construction/valuation	★★☆ (406)	***	_
Selection	SAM 02.3	CORE	Selection processes - General	★★★ (406)	***	_
	SAM 02.4	ADDITIONAL	Selection processes - RI considerations	★★★ (406)	***	_
	SAM 03.1a	ADDITIONAL	Selection -Engagement	★★☆ (288)	***	_
	SAM 03.2	ADDITIONAL	Selection - Engagement effectiveness	★★☆ (288)	***	_
	SAM 04.1	CORE	Appointment - General	★★★ (365)	***	_
Appointment	SAM 04.2	CORE	Appointment - Objectives & Controls	★★★ (365)	***	_
	SAM 04.3	ADDITIONAL	Appointment - Incentives & Controls	★★★ (365)	***	_
	SAM 05.1	CORE	Monitoring - General	★★★ (406)	***	_
Monitoring	SAM 05.2	ADDITIONAL	Monitoring - Measuring progress	★☆☆ (406)	***	-
	SAM 06.1	ADDITIONAL	Monitoring - Engagements	★☆☆ (288)	***	_
Outputs and Outcomes	SAM 09.1	ADDITIONAL	Examples of ESG factors	☆☆☆ (406)	***	_
Communication	SG 19	CORE	Disclosure of RI considerations	★☆☆ (406)	***	_

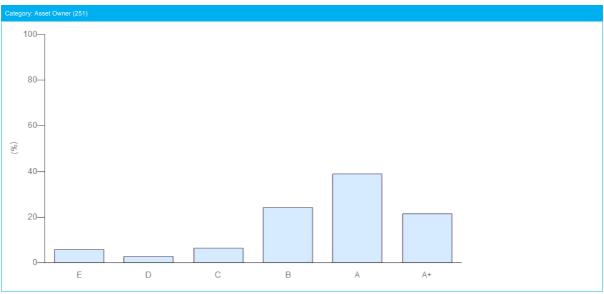
Your Indirect - Fixed Income Corporate Non Financial module score has been compared to relevant peer groups in a series of distribution charts below.

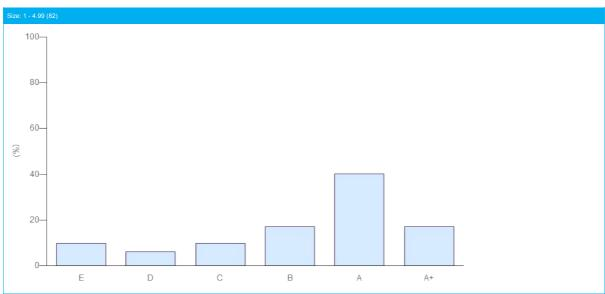
Module	INDIRECT - FIXED INCOME CORPORATE NON FINANCIAL
Band	A



Your Indirect - Fixed Income Corporate Non Financial module score has been compared to relevant peer groups in a series of distribution charts below.

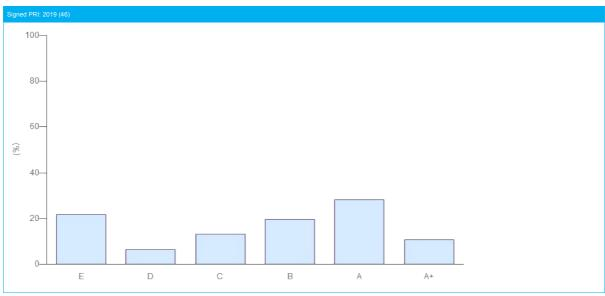
Module	INDIRECT - FIXED INCOME CORPORATE NON FINANCIAL
Band	A

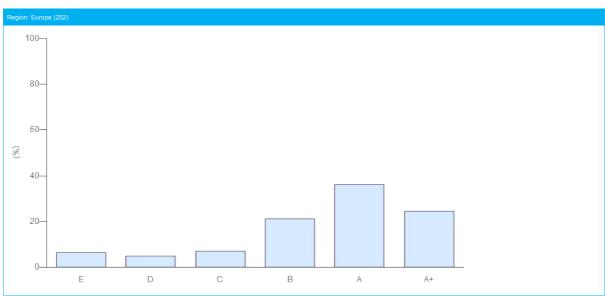




Your Indirect - Fixed Income Corporate Non Financial module score has been compared to relevant peer groups in a series of distribution charts below.

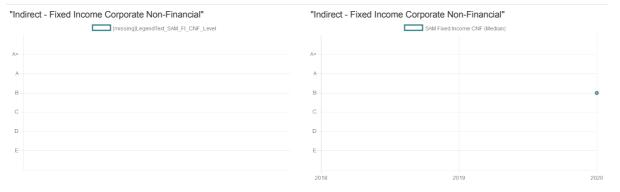
Module	INDIRECT - FIXED INCOME CORPORATE NON FINANCIAL
Band	A





Your Company Year-On-Year Performance

Average Year-On-Year Trends



Indirect - Property

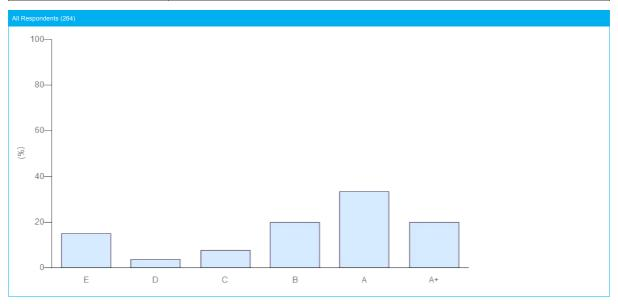
Indicator Scorecard

Module	Indirect - Property
Total Score	24 ★ (out of a maximum 39 ★ from 13 indicators). Your score includes 4 additionally assessed indicators and the additional part of your score was calculated from SAM 02.2b, SAM 02.4, SAM 09.1.
Band	В

SECTION	INDICATOR			MEDIAN	YOUR	CHANGE AGAINST LAST
SECTION	NUMBER	TYPE	TOPIC	PEER SCORE (# PEERS)	SCORE	YEAR
	SG 12.3	CORE	Selection, appointment and review of investment consultants	*** (75)	***	-
Overview	SAM 12.5	CORE	Monitoring fiduciary managers	*** (69)	N/A	_
	SAM 02.1	CORE	Selection - RI in documentation	*** (264)	***	_
	SAM 02.2a	CORE	Selection - Strategy	*** (264)	***	_
Selection	SAM 02.2b	ADDITIONAL	Selection - ESG people/oversight	*** (264)	***	_
Selection	SAM 02.2c	CORE	Selection - Portfolio construction/valuation	★★☆ (264)	***	_
	SAM 02.3	CORE	Selection processes - General	*** (264)	***	_
	SAM 02.4	ADDITIONAL	Selection processes - RI considerations	*** (264)	***	_
	SAM 04.1	CORE	Appointment - General	*** (236)	***	_
Appointment	SAM 04.2	CORE	Appointment - Objectives & Controls	★★★ (236)	***	_
	SAM 04.3	ADDITIONAL	Appointment - Incentives & Controls	★★★ (236)	***	_
Monitoring	SAM 05.1	CORE	Monitoring - General	★★★ (264)	***	_
Monitoring	SAM 05.2	ADDITIONAL	Monitoring - Measuring progress	★☆☆ (264)	***	_
Outputs and Outcomes	SAM 09.1	ADDITIONAL	Examples of ESG factors	*** (264)	***	_
Communication	SG 19	CORE	Disclosure of RI considerations	★☆☆ (264)	***	_

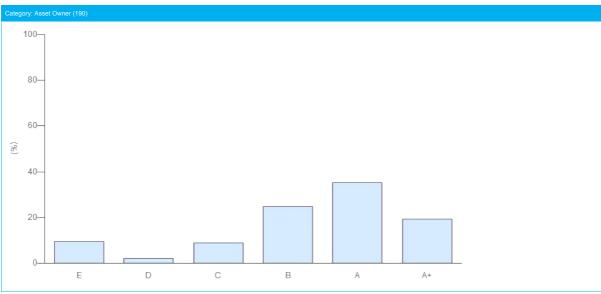
Your Indirect - Property module score has been compared to relevant peer groups in a series of distribution charts below.

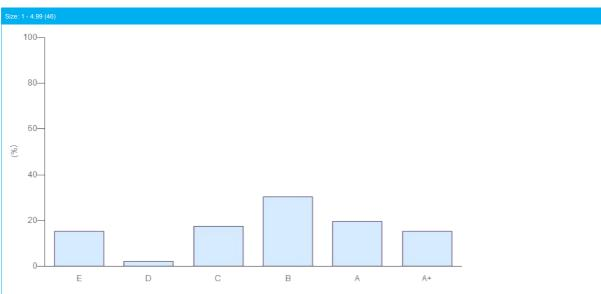
Module	INDIRECT - PROPERTY
Band	В



Your Indirect - Property module score has been compared to relevant peer groups in a series of distribution charts below.

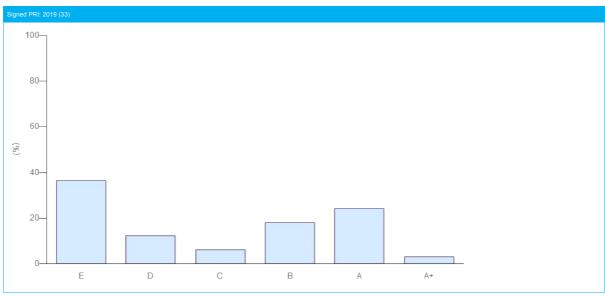
Module	INDIRECT - PROPERTY
Band	В

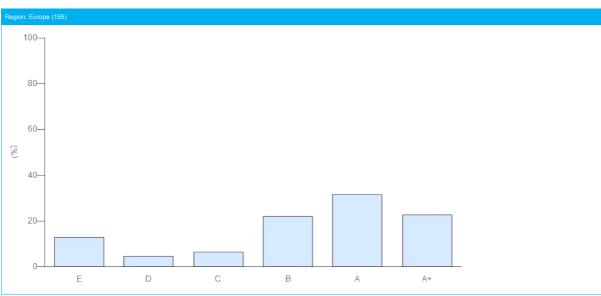




Your Indirect - Property module score has been compared to relevant peer groups in a series of distribution charts below.

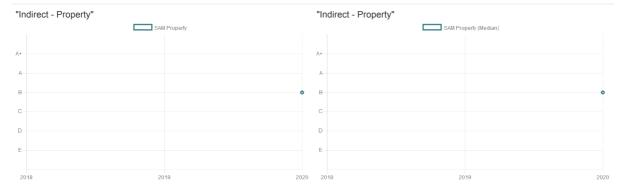
Module	INDIRECT - PROPERTY
Band	В





Your Company Year-On-Year Performance

Average Year-On-Year Trends



Indirect - Infrastructure

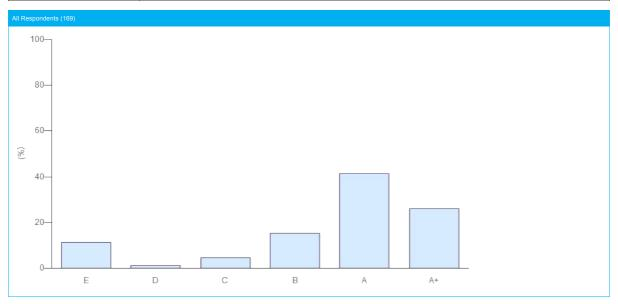
Indicator Scorecard

Module	Indirect - Infrastructure
Total Score	24 ★ (out of a maximum 39 ★ from 13 indicators). Your score includes 4 additionally assessed indicators and the additional part of your score was calculated from SAM 02.2b, SAM 02.4, SAM 09.1, SAM 04.3.
Band	В

SECTION	INDICATOR			MEDIAN	YOUR	CHANGE AGAINST LAST
SECTION	NUMBER	TYPE	TOPIC	PEER SCORE (# PEERS)	SCORE	YEAR
0 :	SG 12.3	CORE	Selection, appointment and review of investment consultants	*** (50)	***	_
Overview	SG 12.5	CORE	Monitoring fiduciary managers	*** (45)	N/A	_
	SAM 02.1	CORE	Selection - RI in documentation	*** (170)	***	_
	SAM 02.2a	CORE	Selection - Strategy	*** (170)	***	-
Selection	SAM 02.2b	ADDITIONAL	Selection - ESG people/oversight	*** (170)	***	_
Selection	SAM 02.2c	CORE	Selection - Portfolio construction/valuation	*** (170)	***	_
	SAM 02.3	CORE	Selection processes - General	*** (170)	***	_
	SAM 02.4	ADDITIONAL	Selection processes - RI considerations	*** (170)	***	_
	SAM 04.1	CORE	Appointment - General	*** (153)	***	_
Appointment	SAM 04.2	CORE	Appointment - Objectives & Controls	*** (153)	***	_
	SAM 04.3	ADDITIONAL	Appointment - Incentives & Controls	*** (153)	***	_
Monitoring	SAM 05.1	CORE	Monitoring - General	*** (170)	***	_
Monitoring	SAM 05.2	ADDITIONAL	Monitoring - Measuring progress	★☆☆ (170)	***	_
Outputs and Outcomes	SAM 09.1	ADDITIONAL	Examples of ESG factors	*** (170)	***	_
Communication	SG 19	CORE	Disclosure of RI considerations	★★☆ (170)	***	_

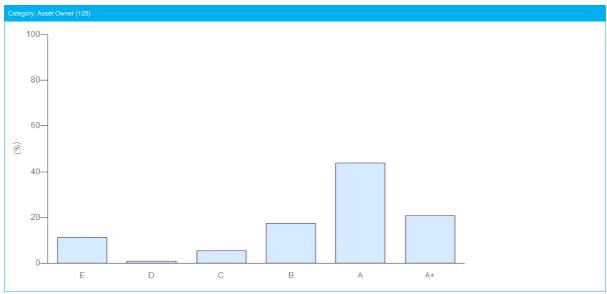
Your Indirect - Infrastructure module score has been compared to relevant peer groups in a series of distribution charts below.

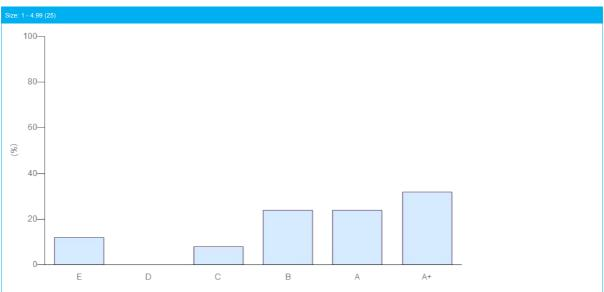
Module	INDIRECT - INFRASTRUCTURE
Band	В



Your Indirect - Infrastructure module score has been compared to relevant peer groups in a series of distribution charts below.

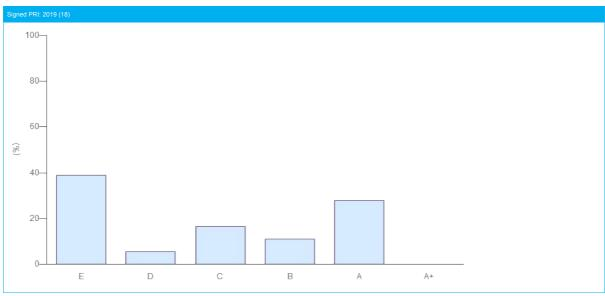
Module	INDIRECT - INFRASTRUCTURE
Band	В

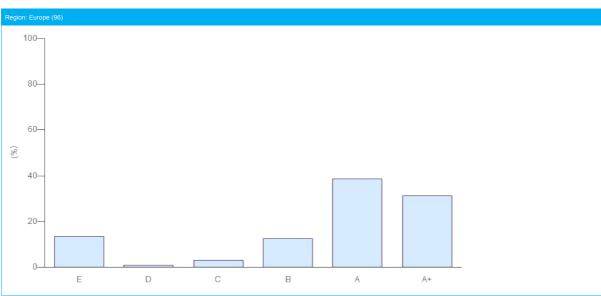




Your Indirect - Infrastructure module score has been compared to relevant peer groups in a series of distribution charts below.

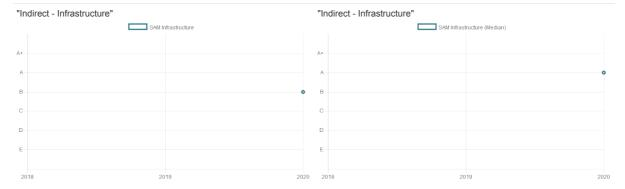
Module	INDIRECT - INFRASTRUCTURE
Band	В





Your Company Year-On-Year Performance

Average Year-On-Year Trends



DIRECT - FIXED INCOME (SSA)

Indicator Scorecard

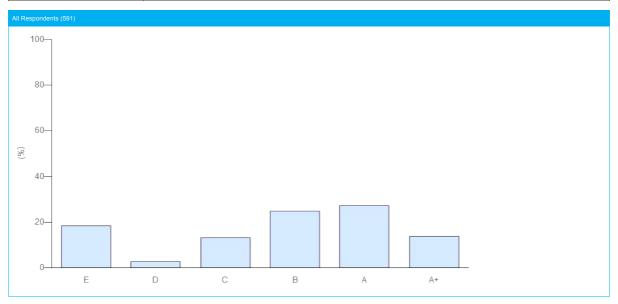
This module looks at how your organisation applies ESG to your internally managed fixed income (SSA) holdings.

Module	FIXED INCOME (SSA)
Total Score	9 ★ (out of a maximum 21 ★ from 7 indicators). Your score includes 1 additionally assessed indicators and the additional part of your score was calculated from FI 05.
Band	С

SECTION	INDICATOR			MEDIAN	YOUR	CHANGE AGAINST
SECTION	NUMBER	TYPE	TOPIC	PEER SCORE (# PEERS)	SCORE	LAST YEAR
IMPLEMENTATION PROCESSES	FI 02.1	CORE	ESG issues and issuer research	*** (592)	***	_
	FI 02.2	CORE	ESG issues and issuer research	*** (592)	***	_
	FI 03	CORE	Processes to ensure analysis is robust	★★☆ (592)	***	_
IMPLEMENTATION: SCREENING	FI 05	ADDITIONAL	Examples of ESG factors in screening process	☆☆☆ (379)	***	_
	FI 06a	CORE	Negative Screening - ensuring criteria are met	★★☆ (332)	N/A	_
	FI 06b	CORE	Positive Screening - ensuring criteria are met	★★☆ (182)	N/A	_
	FI 06c	CORE	Norms Screening - ensuring criteria are met	★★☆ (213)	***	_
IMPLEMENTATION: THEMATIC	FI 08	CORE	Thematic investing - themed bond processes	★★★ (140)	N/A	_
	FI 09	ADDITIONAL	Thematic investing - assessing impact	★★☆ (140)	N/A	_
IMPLEMENTATION: INTEGRATION	FI 11	CORE	Integration - ESG information in investment processes	★★★ (368)	N/A	_
	FI 12	ADDITIONAL	Integration - E,S and G issues reviewed	★★★ (368)	N/A	_
OUTPUTS AND OUTCOMES	FI 17	ADDITIONAL	Financial/ESG performance	*** (592)	***	
COMMUNICATION	SG 19a	CORE	Disclosure of approach to public	★☆☆ (592)	***	_
	SG 19b	CORE	Disclosure of approach to clients/beneficiaries	★★☆ (592)	***	_

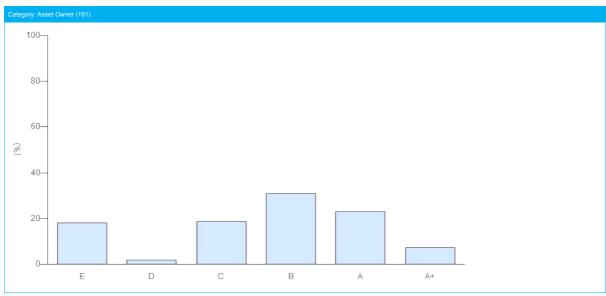
Your Direct - Fixed Income SSA module score has been compared to relevant peer groups in a series of distribution charts below.

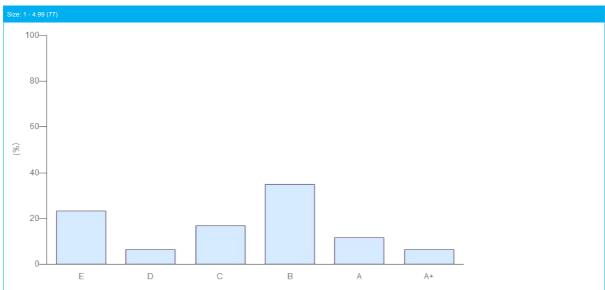
Module	DIRECT - FIXED INCOME SSA
Band	c



Your Direct - Fixed Income SSA module score has been compared to relevant peer groups in a series of distribution charts below.

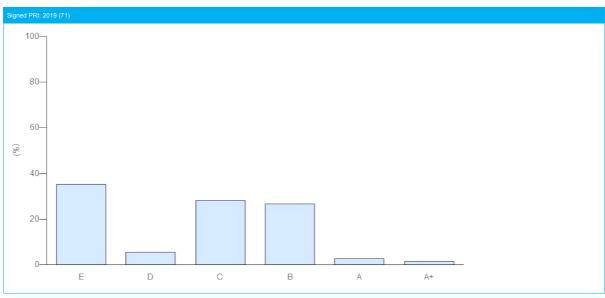
Module	DIRECT - FIXED INCOME SSA
Band	С

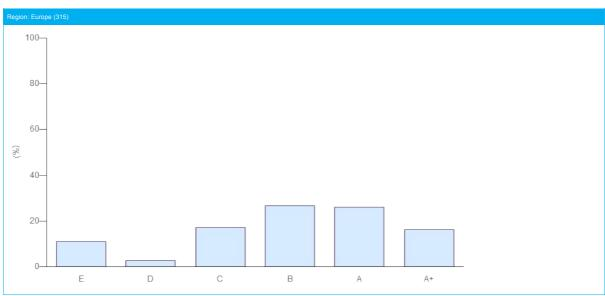




Your Direct - Fixed Income SSA module score has been compared to relevant peer groups in a series of distribution charts below.

Module	DIRECT - FIXED INCOME SSA
Band	c





Your Company Year-On-Year Performance

Average Year-On-Year Trends

